


### **MOTLEY COUNTY, TEXAS**

PRIMARY ELECTION

3/5/2024



President - Republican Party								
Choice	Party	Election Da	y Voting	Absente	e Voting	Early	y Voting	Tota
Donald J. Trump		183	93.37%	22	84.62%	96	89.72%	301 91.49%
Ron DeSantis	,	3	1.53%	0	0.00%	0	0.00%	3 0,919
Vivek Ramaswamy		0	0.00%	0	0.00%	0	0.00%	0 0.00%
Nikki Haley		8	4.08%	1	3.85%	10	9.35%	19 5.78%
Chris Christie		0	0.00%	0	0.00%	0	0.00%	<sup>†</sup> 0 0.00%
David Stuckenberg	4	0	0.00%	0	0.00%	0	0.00%	0 0.00%
Asa Hutchinson		0	0.00%	0	0.00%	0	0.00%	0 0.00%
Ryan L. Binkley		0	0.00%	1	3.85%	0	0.00%	1 030%
Uncommitted		2	1.02%	2	7.69%	1	0.93%	5 1.529
	Cast Votes:	196	100.00%	26	100.00%	107	100.00%	329 100.00%
	Undervotes:	2		0		1		3
	Overvotes:	0		1		0		

United States Senator - Republican Party	<u> </u>						
Choice Party	Election Da	y Voting	Absente	e Voting	Early	Voting	Tota
Ted Cruz	191	97.95%	21	95.45%	98	95.15%	310 96.88%
Holland "Redd" Gibson	3	1.54%	1	4.55%	3	2.91%	7 2.19%
R E (Rufus) Lopez	1	0.51%	0	0.00%	2	1.94%	3 0.94%
Cast Votes:	195	100.00%	22	100.00%	103	100.00%	320 100.00%
Undervotes:	3		5		5		13
Overvotes:	0		0		0		0


United States Repres	entative, District 13	- Republica	n Party					
Choice	Party	Election Da	y Voting	Absente	e Voting	Early	y Voting	Total
Ronny Jackson		165	100.00%	23	100.00%	89	100.00%	277 100.00%
	Cast Votes:	165	100.00%	23	100.00%	89	100.00%	277 100.00%
	Undervotes:	33		4		19		56
	Overvotes:	0		0		0		Ö

# Cumulative Results Report | Primary Election 2024 Run Time 3.34 PM Run Date 03/14/2024

### **MOTLEY COUNTY, TEXAS**

PRIMARY ELECTION

3/5/2024



Railroad Commissioner	- kepublican Par	ζ <b>y</b>			(		* :	
Choice	Party	Election Day	y Voting	Absente	e Voting	Early	Voting	Tota
Christie Clark		29	19.73%	5	21.74%	23	23.47%	57 21.279
Christi Craddick		64	43.54%	8	34.78%	42	42.86%	114 42,549
Corey Howell	y	11	7.48%	2	8.70%	7	7.14%	20 7.46%
James "Jim" Matlock		43	29.25%	8	34.78%	25	25.51%	76 28.36%
Petra Reyes		Ō	0.00%	0	0.00%	1	1.02%	1 0.37%
	Cast Votes:	147	100.00%	23	100.00%	98	100.00%	268 100.00%
	Undervotes:	51		4		10		65
	Overvotes.	0		0		0		0

Choice	Party	Election Day	y Voting	Absente	e Voting	Earl	y Voting	Tot
limmy Blacklock		135	100.00%	22	100.00%	90	100.00%	247 100.00
	Cast Votes:	135	100.00%	22	100.00%	90	100.00%	247 100.00
	Undervotes:	63		5		18		86
	Overvotes:	0		0		0		0

Justice, Supreme Co	ùrt, Place 4 - Republ	ican Party						
Choice	Party	Election Da	y Voting	Absente	e Voting	Earl	y Voting	Total
Brian Walker		84	57.93%	14	70.00%	55	59.14%	153 59,30%
John Devine		61	42.07%	6	30.00%	38	40.86%	105 40.70%
	Cast Votes:	145	100.00%	20	100.00%	93	100.00%	258 100.00%
	Undervotes:	53		7		15		75
	Overvotes:	0		0		0		0


Justice, Supreme Co	urt, Place 6 - Republ	ican Party						
Choice	Party	Election Da	y Voting	Absente	e Voting	Early	/ Voting	Total
Jane Bland		125	100.00%	22	100.00%	86	100.00%	233 100.00%
	Cast Votes:	125	100.00%	22	100.00%	86	100,00%	233 100.00%
	Undervotes:	73		5		22		100
	Overvotes:	0		0		0		= 0

# Cumulative Results Report Primary Election 2024 Run Time 3:34 PM Run Date 703/14/2024

### **MOTLEY COUNTY, TEXAS**

PRIMARY ELECTION

3/5/2024



Presiding Judge, Cou	rt of Criminal Appe	als - Republ	ican Part	y				
Choice	Party	Election Day	y Voting	Absente	e Voting	Earl	y Voting	Total
Sharon Keller		68	45.33%	17	77.27%	50	53.76%	135 50.94%
David J. Schenck	,	82	54.67%	5	22.73%	43	46.24%	130 49.06%
	Cast Votes	150	100.00%	22	100.00%	93	100.00%	265 100.00%
	Undervotes:	47		5		15		67
	Overvotes:	1		0		0		1

Choice	Party	<b>Election Day Voting</b>		Absentee Voting		Early Voting		To
Barbara Parker Hervey		57	38.78%	13	59.09%	43	46.24%	113 43.13
Gina Parker	_	90	61.22%	9	40.91%	50	53.76%	149 56.87
	Cast Votes:	147	100.00%	22	100.00%	93	100.00%	262 100.00
	Undervotes:	51		5		15		71
	Overvotes.	0		0		0		0

Choice	Party	Election Da	y Voting	Absente	e Voting	Early	<b>Voting</b>	To
Michelle Slaughter		75	50.34%	10	47.62%	54	58.70%	139 53.0
Lee Finley		74	49.66%	11	52.38%	38	41.30%	123 46.9
	Cast Votes:	149	100.00%	21	100.00%	92	100.00%	262 -100.00
	Undervotes:	49		6		16		71
	Overvotes.	0		0		0		0

Member, State Boar	rd of Education, Distr	ict 15 - Rep	ublican P	arty				
Choice	Party	Election Da	y Voting	Absente	e Voting	Earl	y Voting	Total
Aaron Kinsey		128	100.00%	22	100.00%	86	100.00%	236 100.00%
	Cast Votes.	128	100.00%	22	100.00%	86	100.00%	236 100.00%
	Undervotes:	70		5		22		97
	Overvotes:	0		0		0		0

Choice	Party	Election Day Voting		Absentee Voting		Early Voting		Tot
James B Frank		131	100.00%	21	100.00%	82	100.00%	234 100.00
	Cast Votes.	131	100.00%	21	100.00%	82	100.00%	234 100.00
	Undervotes:	67		6		26		99
	Overvotes:	0		0		0		0

### Cumulative Results Report Primary Election 2024 Run Time 3:34 Pt

### **MOTLEY COUNTY, TEXAS**

PRIMARY ELECTION

3/5/2024



Choice	Party	Election Day	y Voting	Absente	e Voting	Early	y Voting	Tot
Judy Parker		127	100.00%	21	100.00%	84	100.00%	232 100.00
7	Cast Votes.	127	100.00%	21	100.00%	84	100.00%	232 100.00
	Undervotes:	71		6		24		101
	Overvotes:	0		0		0		0

Choice	Party	Election Day	y Voting	Absente	e Voting	Early	y Voting	Tota
Alex Yarbrough		127	100.00%	21	100.00%	84	100.00%	232 100.009
	Cast Votes:	127	100.00%	21	100.00%	84	100.00%	232 100,009
	Undervotes:	71		6		24		101
	Overvotes.	0		0		0		0 -

District Attorney, 110	Oth Judicial District	Republicar	ı Party					
Choice	Party	Election Da	y Voting	Absente	e Voting	Early	y Voting	Total
Emily Teegardin		156	100.00%	25	100.00%	99	100.00%	280 100.00%
	Cast Votes.	156	100.00%	25	100.00%	99	100.00%	280 100.00%
	Undervotes:	42		2		9		53
	Overvotes:	0		0		0		0

Choice	Party	Election Da	y Voting	Absente	e Voting	Early Voting		Tot
Tom Edwards		116	100.00%	19	100.00%	63	100.00%	198 100.00
	Cast Votes:	116	100.00%	19	100.00%	63	100.00%	198 100.00
	Undervotes:	82		8		45		.135
	Overvotes:	0		0		0		0


Choice	Party	Election Day	y Voting	Absente	e Voting	Early	y Voting	Tot
D'Anna Russell		173	100.00%	26	100.00%	98	100 00%	297 100.00
	Cast Votes.	173	100.00%	26	100.00%	98	100.00%	297 100.00
	Undervotes.	25		1		10		36
	Overvotes:	0		0		0		0

# Cumulative Results Report Primary Election 2024 Run Time 3:34 PM Run Date 1:4003/14/2024

#### **MOTLEY COUNTY, TEXAS**

**PRIMARY ELECTION** 

3/5/2024



Choice	Party	Election Da	y Voting	Absente	e Voting	Earl	y Voting	Tot
Robert Fisk		141	100.00%	20	100.00%	77	100.00%	238 100.00
	Cast Votes:	141	100.00%	20	100.00%	77	100.00%	238 100.00
	Undervotes.	57		7		31		95
	Overvotes:	0		0		0		0

Choice	Party	Election Da	y Voting	Absente	e Voting	Earl	y Voting	Tot
Ronda Miller		177	100.00%	26	100.00%	101	100.00%	304 100.00
	Cast Votes.	177	100.00%	26	100.00%	101	100.00%	304 100,00
	Undervotes:	21		1		7		29
	Overvotes:	0		0		0		0

Choice	Party	Election Da	y Voting	Absente	e Voting	Earl	y Voting	Tota
Douglas Campbell		45	100.00%	9	100.00%	39	100.00%	93 100.00
	Cast Votes:	45	100.00%	9	100.00%	39	100.00%	93 100,00
	Undervotes:	8		0		3		11
	Overvotes:	0		0		0		0

Choice	Party	Election Da	y Voting	Absente	e Voting	Earl	y Voting	Tot
Franklin Jameson		26	100.00%	9	100.00%	21	100.00%	56 100.00
	Cast Votes:	26	100.00%	9	100.00%	21	100.00%	56 - 100,00
	Undervotes:	12		1		9		22
	Overvotes.	0		0		0		0

Choice	Party	Election Da	y Voting	Absente	e Voting	Earl	y Voting	Tota
Gary Stone		166	100.00%	24	100.00%	97	100.00%	287 100 009
	Cast Votes:	166	100.00%	24	100.00%	97	100.00%	287 100.009
	Undervotes	32		3		11		46
	Overvotes	0		0		0		0

# Cumulative Results Report, Primary Election 2024 Run Time\* 1 3.34 PM Run Date\* 1 03/14/2024

### **MOTLEY COUNTY, TEXAS**

#### PRIMARY ELECTION

3/5/2024



Choice	Party	Election Da	y Voting	Absente	e Voting	Earl	y Voting	Tota
YES		129	72.07%	14	63.64%	61	57.01%	204 66.23%
NO		50	27.93%	- 8	36.36%	46	42.99%	104 33.77%
	Cast Votes.	179	100.00%	22	100.00%	107	100.00%	308 100.00%
	Undervotes:	19		5		1		25
	Overvotes:	0		0		0		0

Choice	Party	Election Day Voting		Absentee Voting		Early Votin			Tota
	raity								
YES	• .	188	97.92%	. 24	100.00%	99	92.52%	311	96.289
NO		4	2.08%	0	0.00%	8	7.48%	12	3,729
	Cast Votes:	192	100.00%	24	100.00%	107	100.00%	323	100,009
	Undervotes:	6		3		1		10	
	Overvotes:	0		0		0		0	

Proposition 3 - Re	publican Faity								
Choice	Party	Election Da	y Voting	Absente	e Voting	Earl	y Voting		Tota
YES		166	92.22%	21	95.45%	104	97.20%	291	94.17%
NO		14	7.78%	1	4.55%	3	2.80%	18	5,83%
	Cast Votes.	180	100 00%	22	100.00%	107	100.00%	309 1	100.00%
	Undervotes:	17		5		1		23	
	Overvotes:	1		0		0		1	


Choice	Po-ets:	Election De		Absorts	- V-+:	F I			
Choice	Party	Election Da	y voting	Absente	e voung	Eari	y Voting		Tota
YES		176	92.63%	22	91.67%	98	93.33%	296	92.79%
NO		14	7.37%	2	8.33%	7	6.67%	23	7.21%
	Cast Votes:	190	100.00%	24	100.00%	105	100.00%	319	100.00%
	Undervotes:	8		2		3		13	
	Overvotes:	0		1		0		1	

# Cumulative Results Report Primary Election 2024 Run Times 1 334 PM Run Date 1 1 03/14/2024

### **MOTLEY COUNTY, TEXAS**

PRIMARY ELECTION

3/5/2024



Proposition 5 - Re	epublican Party							
Choice	Party	Election Day	y Voting	Absente	e Voting	Early	/ Voting	Total
YES		174	92.55%	22	91.67%	101	95.28%	297 93.40%
NO		14	7.45%	2	8.33%	5	4.72%	21 6.60%
	Cast Votes.	188	100.00%	24	100 00%	106	100.00%	318 100.00%
	Undervotes:	10		3		2		15
	Overvotes:	0		0		0		0

Proposition 6 - Re	publican Party							
Choice	Party	Election Da	y Voting	Absente	e Voting	Ea <u>ri</u>	y Voting	Total
YES		158	89.77%	22	91.67%	99	93.40%	279 91.18%
NO		18	10.23%	. 2	8.33%	7	6.60%	27 8.82%
	Cast Votes:	176	100.00%	24	100.00%	106	100.00%	306 100.00%
	Undervotes:	22		3		2		27
	Overvotes:	0		0		0		0

Choice	Party	Election Day	y Voting	Absente	e Voting	Early	/ Voting	To
YES		134	82.21%	16	76.19%	86	83.50%	256 82.2
NO	<b>,</b>	29	17.79%	5	23.81%	17	16.50%	_ 51 17.7
	Cast Votes:	163	100.00%	21	100.00%	103	100.00%	287 100.0
	Undervotes:	35		6		5		46
	Overvotes:	0		0		0		0

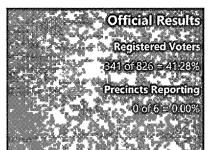
Choice	Party	Election Day	y Voting	Absente	e Voting	Early	<b>Voting</b>	Tat
YES		186	98.41%	24	96.00%	104	98.11%	314 98,13
NO		_ 3	1.59%	1	4.00%	2	1.89%	6 1.88
	Cast Votes:	189	100.00%	25	100.00%	106	100.00%	-320 100.00
	Undervotes:	9		2		2		13
	Overvotes:	0		0		0		0

### Cumulative Results Report Primary Election 2024 Run Time 3:54 PM Run Date 403/14/2022

### **MOTLEY COUNTY, TEXAS**

PRIMARY ELECTION

3/5/2024



Proposition 9 - Re	epublican Party							
Choice	Party	Election Day	y Voting	Absente	e Voting	Earl	y Voting	Total
YES		138	78.41%	21	87.50%	84	81.55%	243 80.20%
NO		38	21.59%	3	12.50%	19	18.45%	60 19.80%
	Cast Votes:	176	100.00%	24	100.00%	103	100.00%	303 100.00%
	Undervotes.	20		3		5		28
	Overvotes:	2		0		0		2

Choice	Party	Election Day	y Voting	Absente	e Voting	Earl	y Voting	Tota
YES		171	94.48%	23	95.83%	98	92.45%	292 93.89%
NO		10	5.52%	1	4.17%	8	7.55%	19 6.11%
	Cast Votes	181	100.00%	24	100.00%	106	100.00%	311 100.00%
	Undervotes:	17		3		2		22
	Overvotes:	0		0		0		0

Choice	Party	Election Day	y Voting	Absente	• Voting	Early	<b>Voting</b>	Ţ
YES		123	67.21%	20	80.00%	68	64.76%	211 67
NO		60	32.79%	5	20.00%	37	35.24%	102 32
	Cast Votes:	183	100.00%	25	100.00%	105	100.00%	313 100
	Undervotes:	15		2		3		20
	Overvotes:	0		0		0		0

Choice	Party	Election Da	y Voting	Absente	e Voting	Early	Voting	Tota
YES		192	100.00%	25	100.00%	104	98.11%	321 99.38
NO		0	0.00%	0	0.00%	2	1.89%	2 0.629
	Cast Votes:	192	100.00%	25	100.00%	106	100.00%	323 100.00
	Undervotes:	6		2		2		10
	Overvotes:	0		0		0		0

# Cumulative Results Report Primary Election 2024 Run Time 3: 34 PM Run Date 03/14/2024

### **MOTLEY COUNTY, TEXAS**

PRIMARY ELECTION

3/5/2024 Page 9 Official Results

Registered Voters

341, of 826 = 41,28%,

Precincts Reporting

0 of 6 = 0.00%

Proposition 13 - Republic	an Party							
Choice	Party_	Election Day	y Voting	Absente	e Voting	Earl	y Voting	Total
YES		184	96.84%	25	100.00%	104	98.11%	313 97.51%
NO	'	6	3.16%	0	0.00%	2	1.89%	8 2.49%
	Cast Votes:	190	100.00%	25	100.00%	106	100.00%	321 100.00%

0

Undervotes.

Overvotes.

2

0

Choice	Party	Election Da	y Voting	Absente	e Voting	Earl	y Voting	Tot
Marianne Williamson		0	0.00%	0	0.00%	0	0.00%	0.00
Gabriel A. Comejo		. 0	0.00%	0	0.00%	0	0.00%	0 0.00
Dean Phillips		0	0.00%	0	0.00%	0	0.00%	0 0.00
Star Locke		0	0.00%	0	0.00%	0	0.00%	0 0.00
Armando "Mando" Perez-Serrato		0	0.00%	0	0.00%	0	0.00%	0 0.00
Joseph R. Biden Jr.		, <sup>*</sup> 1	100.00%	5	100.00%	1	100.00%	7 100.00
Cenk Uygur		0	0.00%	0	0.00%	0	0.00%	0 0.00
Frankie Lozada		0	0.00%	0	0.00%	0	0.00%	0 0.00
	Cast Votes:	1	100.00%	5	100.00%	1	100 00%	7 100.00
	Undervotes:	0		0		1		1
	Overvotes:	0		0		0		0


United States Senator - Dem	ocratic Part	y						
Choice	Party	Election Da	y Voting	Absente	e Voting	Early	/ Voting	Total
Meri Gomez		0	0.00%	0	0.00%	0	0.00%	0 0.00%
Heli Rodriguez Prilliman		0	0.00%	0	0.00%	0	0.00%	= } = ∂ = 0.00%
Roland Gutierrez		1	100.00%	0	0.00%	0	0.00%	1 14.29%
Steven J. Keough		0	0.00%	2	40.00%	0	0.00%	2 28.57%
Thierry Tchenko		0	0.00%	0	0.00%	0	0.00%	0.00%
Mark Gonzalez		0	0.00%	0	0.00%	0	0.00%	0 0.00%
A. "Robert" Hassan		0	0.00%	0	0.00%	0	0.00%	0 0.00%
Carl Oscar Sherman		0	0.00%	0	0.00%	0	0.00%	0 0.00%
Colin Allred		0	0.00%	3	60.00%	1	100.00%	4 57.14%
	Cast Votes.	1	100.00%	5	100.00%	1	100.00%	7 100.00%
	Undervotes:	0		0		1		
	Overvotes.	0		0		0		0.00

# Cumulative Results Report Primary Election 2024 Run Time 3334 PM Run Date 03/14/2024

#### **MOTLEY COUNTY, TEXAS**

PRIMARY ELECTION

3/5/2024



Railroad Commission Choice	Party	Election Day	/ Voting	Absented	e Voting	Early	Voting	Tota
Katherine Culbert		1	100.00%	1	20.00%	0	0.00%	2 28,579
Bill Burch		. 0	0.00%	4	80.00%	1	100.00%	5 71,439
	Cast Votes:	1	100.00%	5	100.00%	1	100.00%	7 100.00
	Undervotes:	0		0		1		$\mathbf{r} = \mathbf{r}$
	Overvotes:	0		0		0		0

Justice, Supreme Co	urt, Place 2 - Democ	ratic Party						
Choice	Party	Election Da	y Voting	Absente	e Voting	Earl	y Voting	Total
DaSean Jones		1	100.00%	2	50.00%	1	50.00%	4 57.14%
Randy Sarosdy		0	0.00%	2	50.00%	1	50.00%	3 42.86%
	Cast Votes:	1	100.00%	4	100.00%	2	100.00%	7 100,00%
	Undervotes:	0		1		0		
	Overvotes:	0		0		0		0

Choice	Party	Election Day	y Voting	Absente	e Voting	Earl	y Voting	Tot
Christine Vinh Weems		1	100.00%	3	100.00%	_2	100.00%	6 100.00
	Cast Votes:	1	100.00%	3	100.00%	2	100.00%	6: 100.00
	Undervotes:	0		2		0		2
	Overvotes:	0		0		0		- 0

Choice	Party	Election Da	y Voting	Absente	e Voting	Early	/ Voting	Tot
Bonnie Lee Goldstein		1	100.00%	1	25.00%	0	0.00%	2 28.57
Joe Pool		0	0.00%	3	75.00%	2	100.00%	5 71.4
	Cast Votes:	1	100.00%	4	100.00%	2	100.00%	7 100.00
	Undervotes:	0		1		0		
	Overvotes:	0		0		0		0


Choice	Party	<b>Election Day Voting</b>	Absentee Voting	Early Voting	Tot
Holly Taylor		1 100.00%	3 100.00%	2 100.00%	6 100.00
	Cast Votes:	1 100 00%	3 100.00%	2 100.00%	6 100.00
	Undervotes:	0	2	0	2
	Overvotes.	0	0	0	0

# Primary Election 2024 Run Time 3.34 PV Run Date 03/14/2024

### **MOTLEY COUNTY, TEXAS**

PRIMARY ELECTION

3/5/2024



Choice	Party	Election Day	y Voting	Absente	e Voting	Earl	y Voting	Tot
Nancy Mulder		1	100.00%	3	100.00%	2	100.00%	6 100.00
	Cast Votes:	1	100.00%	3	100.00%	2	100.00%	6 100 00
	Undervotes:	0		2		0		. 2
	Overvotes:	0		0		0		0

Judge, Court of Crim	inal Appeals, Place 8	3 - Democra	tic Party				N <sub>2</sub>	
Choice	Party	Election Da	y Voting	Absente	e Voting	Early	y Voting	Tota
Chika Anyiam		1	100.00%	3	100.00%	2	100.00%	6 100.00%
	Cast Votes:	1	100.00%	3	100.00%	2	100.00%	5 100,00%
	Undervotes:	0		2		0		2
	Overvotes:	0		0		0		-0

Choice	Party	Election Day	y Voting	Absente	e Voting	Earl	y Voting	Tota
Morgan Kirkpatrick		1	100.00%	3	100.00%	2	100.00%	6 100.009
	Cast Votes:	1	100.00%	3	100.00%	2	100.00%	<b>5</b> 100.009
	Undervotes:	0		2		0		2
	Overvotes:	0		0		0		0

Choice	Party	Election Day	y Voting	Absente	e Voting	Earl	y Voting	Tot
Walter Coppage		1	100.00%	4	100.00%	2	100.00%	7 100.00
	Cast Votes.	1	100.00%	4	100.00%	2	100.00%	7 100,00
	Undervotes:	0		1		0		1
	Overvotes:	0		0		0		0

<sup>\*\*\*</sup> End of report \*\*\*